

Center: Aydıntepe Mah. 100. Yıl Cad. Vural Sk. No: 9/1 Tuzla - İSTANBUL Factory: Taşköprü Merkez Mh. Çağdaş Sk. No: 4/A Çiftlikköy - YALOVA

Tel & Faks: 0 (216) 493 65 69

info@cleanroomozyapi.com www.cleanroomozyapi.com

#### ÖZYAPI IS 15 YEARS OLD!

ÖZYAPI CLEANROOM SYSTEMS & ÖZ MODÜLER CLEANROOM SYSTEMS, WITH 15 YEARS OF EXPERIENCE AND KNOWLEDGE, IT HAS ALWAYS PROVIDED CUSTOMER-ORIENTED SOLUTIONS IN ARCHITECTURAL PROJECTS, ENGINEERING AND PRODUCTION MANUFACTURING IN CLEANROOM SYSTEMS.

WHILE BEING A PIONEERING COMPANY THAT AIMS TO MINIMIZE IMPORTS AND ADOPTS THE PRINCIPLE OF BEING A LOCOMOTIVE IN THIS WAY: THE GOAL HAS ALWAYS BEEN CUSTOMER SATISFACTION.

ÖZYAPI CLEANROOM SYSTEMS, MEDICINE INDUSTRY, HEALTH SECTOR (HOSPITAL, LAB) CHEMICAL INDUSTRY, AUTOMOTIVE,

DEFENSE INDUSTRY, COSMETIC SECTOR PROVIDES SERVICE BY PRODUCING MODULAR PERMANENT SOLUTIONS TO THE

MATERIAL NEEDS USED IN CLEANROOM SYSTEMS IN MANY AREAS.



## PROJE FLOW CHART

- 1- CREATING A PROJECT CONSEPT

  AS A BEGINNER CONCEPT, THE EXAMPLE OF AVAILABLE AREAS ARE THE PHASE OF VISUAL PREPARATION AND PRESENTATION.
- 2- DESIGN AND 3D VISUALIZATION
  IT IS THE STAGE OF PREPARING 3D VISUAL, PLAN LAYOUT, SECTION DRAWING, DETAIL DRAWING AND 360° PRESENTATION BY DESIGNING APPROPRIATE TO THE AREA.
- 3- CUSTOMER CONFIRMATION AND ORDERING SUBMITTING THE PREPARED PROJECT TO THE CUSTOMER'S APPROVAL AND MAKING THE ORDER STAGE AFTER RECEIVING APPROVAL.
- 4- PRODUCTION PHASE

  USING ADVANCED PRODUCTION EQUIPMENT COMBINED WITH OUR HIGHLY TALENT AND EXPERIENCED WORKFORCE, WE ENSURE
  THE CONTINUOUS HIGH QUALITY MANUFACTURING OF THE SOLUTION WE CHOOSE.
- 5- SHIPMENT PHASE
  FAST AND SAFE TRANSFER IS PROVIDED BY PREPARING A DELIVERY PLAN TO MEET YOUR PROJECT NEEDS.
- 6- PRODUCT INSTALLATION PHASE
  OUR SIMPLE AND MODULAR SOLUTIONS PROVIDE INTEGRATION FOR FASTER AND EFFICIENT INSTALLATION.
- 7- PRODUCT USAGE PHASE
  WHEN THE PROJECT IS COMPLETE, SUPPORT WILL BE PROVIDED WITH RELATED DOCUMENTS ON THE PROJECT TRANSFER, INCLUDING
  DATA SUPPORTING YOUR OPERATION AND MAINTENANCE MANUALS TO ENSURE YOU MAKING THE BEST OF CLEAN ROOM SOLUTIONS.
- 8- DELIVERY PHASE OF THE FIELD
  OUR SERVICE CONTINUES AFTER THE PROJECT IS COMPLETED. BY PROVIDING SERVICE IN OUR WARRANTY PROCESS, YOU CAN ENSURE
  THAT YOU CHOOSE THE HIGHEST LEVEL CLEAN ROOM SOLUTION THAT IS LONG AND DURABLE.

### HPL PANEL SYSTEMS - SHEET METAL PANEL SYSTEMS - STAINLESS PANEL SYSTEMS

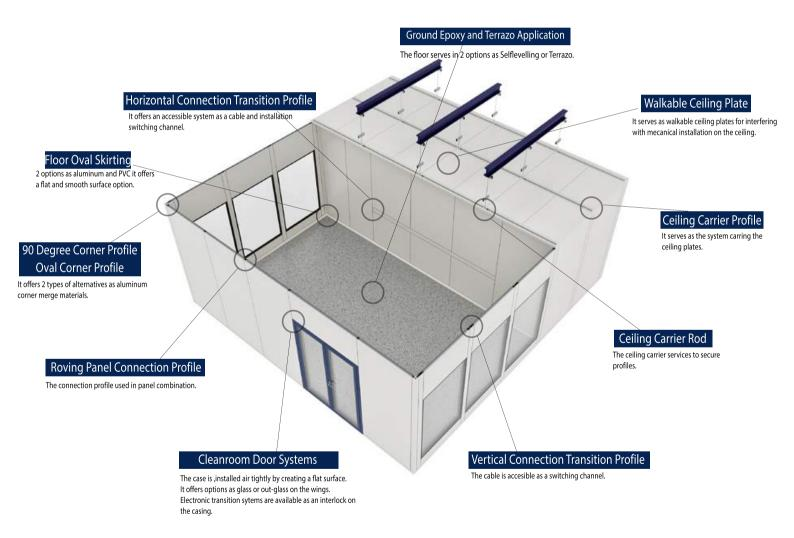
**MODULAR CEILING SYSTEMS - WALKABLE CEILING SYSTEMS** 

**SINGLE DOUBLE DOOR** SYSTEMS - **AUTOMATIC DOOR** SYSTEMS

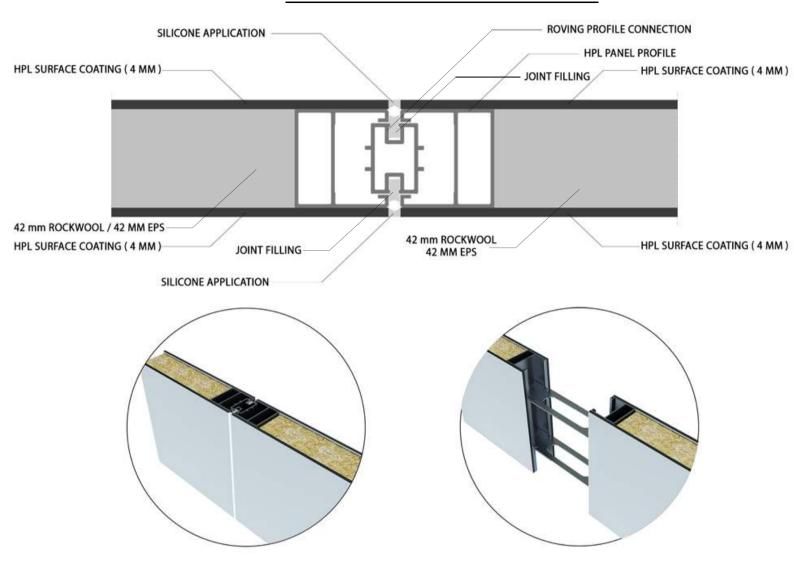
**PASSBOX** SYSTEMS - **VERTICAL / HORIZONTAL PASS** SYSTEMS

**GROUND EPOXY APPLICATION - GROUND PHARMA TERRAZO APPLICATION** 

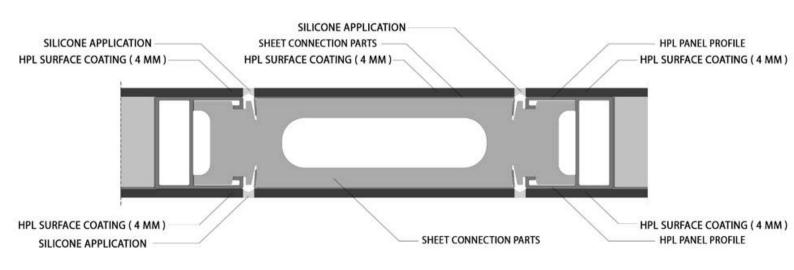
**MODULAR SYSTEM COMBINING ELEMENTS- CONNECTION DETAIL**PROFILES



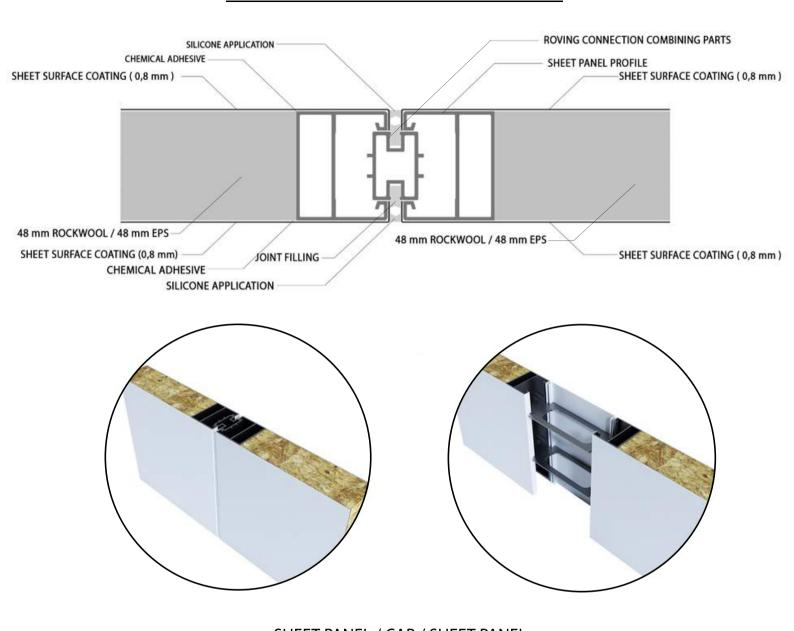
## HPL PANEL / ROVING PROFILE / HPL PANEL



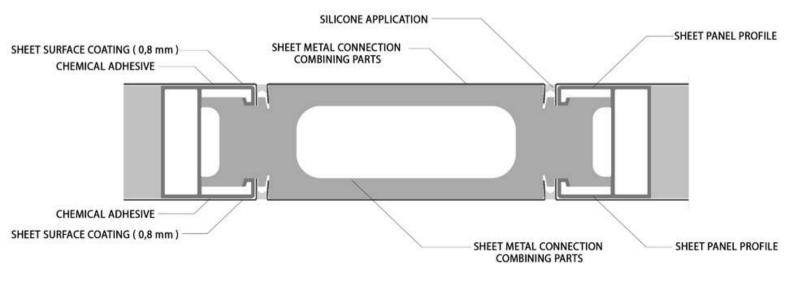
### HPL PANEL / CAP / HPL PANEL



## SHEET PANEL / ROVING PROFILE / SHEET PANEL

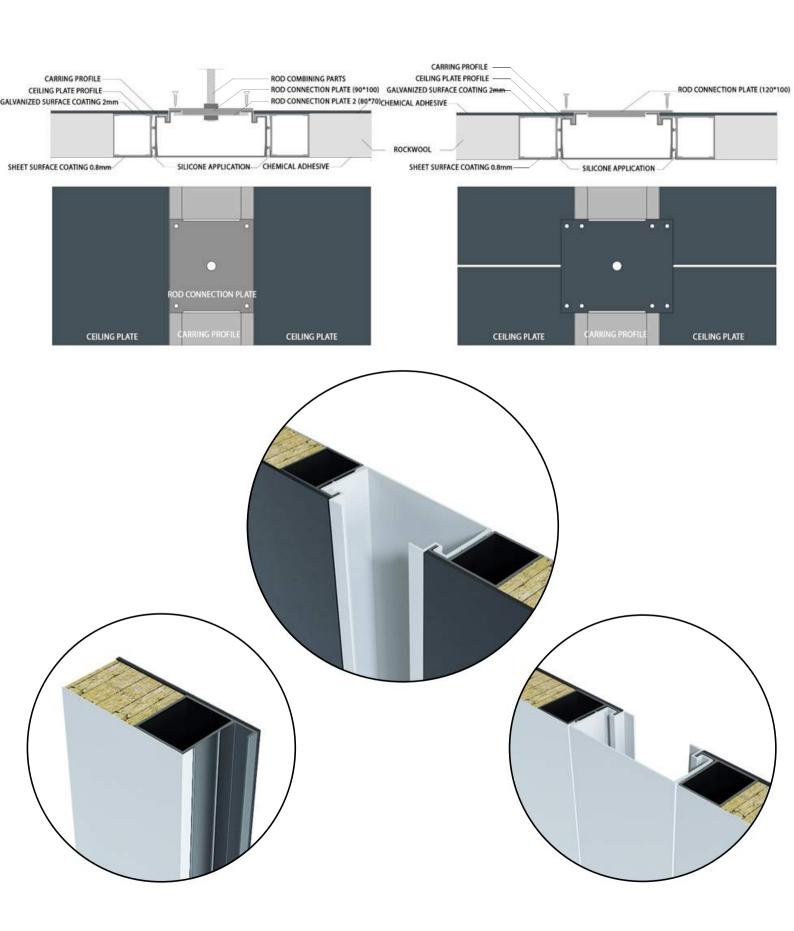


## SHEET PANEL / CAP / SHEET PANEL

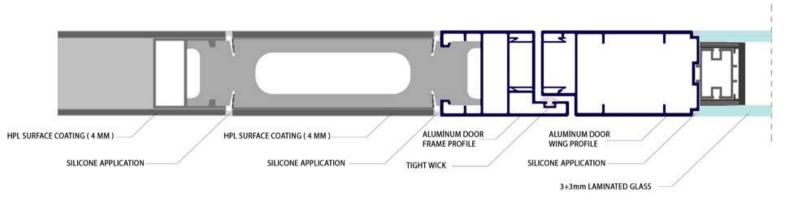


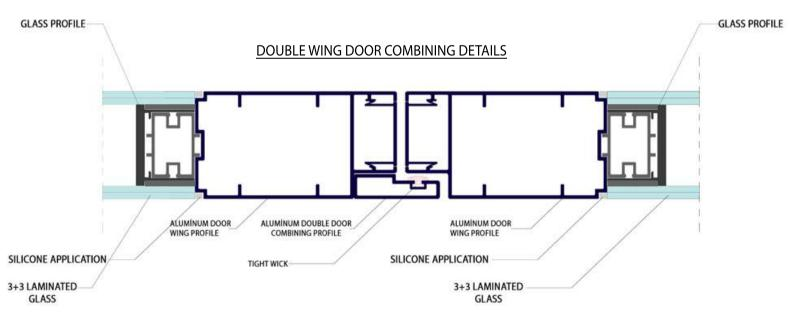
## Walkable Modular Suspended Ceiling Total Load Bearing Capacity

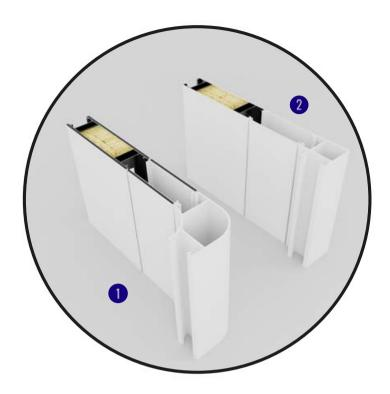




### HPL PANEL / HPL CAP / PANEL DOOR WITH GLASS

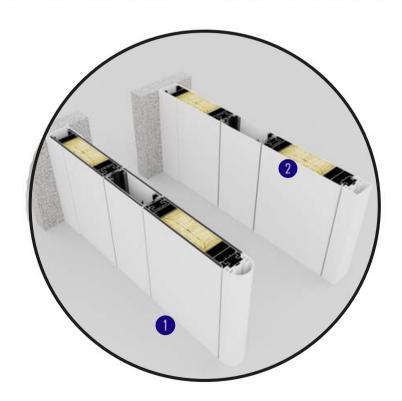







PANEL AND CORNER COMBINING DETAILS

1- HPL PANEL - HPL CAP - OVAL CORNER PROFILE 2- SHEET PANEL - SHEET CAP - SQUARE CORNER PROFILE




### PANEL-WALL COMBINING DETAILS

1- ALUMINUM U PROFILE - HPL PANEL - HPL CAP - HPL PANEL - OVAL FINISH PROFILE 2- ALUMINUM U PROFILE - SHEET PANEL - SHEET CAP - SHEET PANEL - SQUARE FINISH PROFILE



HPL PANEL - DOOR AND SHEET PANEL - DOOR COMBINING DETAILS


1- HPL PANEL - HPL CAP - PANEL DOOR 2- SHEET PANEL - SHEET CAP - PANEL DOOR



PANEL DOOR HIDDEN HINGE DETAILS


WITH THE DETAIL OF THE CAP BETWEEN THE PANEL AND THE DOOR, A CHANNEL IS CREATED FOR EASY INSTALLATION OF ELECTRICAL INSTALLATION OR OTHER LOCK SYSTEMS.

DEPENDING ON CUSTOMER REQUEST AND DIFFERENT ACCORDING TO DOOR DIMENSIONS, A HIDDEN HINGE IS USED TO CREAT A FLAT SURFACE.




PANEL DOOR SKIRT PROFILE SEALING DETAIL


THE PANEL DOOR IS ACTIVE BY THE PRINTING METHOD WHEN THE LEAKING GUILLOTINE DOOR IS CLOSED IN THE CHANNEL CREATED IN THE SPECIALLY MANUFACTURED SKIRT PROFILE.



PANEL DOOR HINGE SYSTEMS

WITH THE HINGE USED ON THE SURFACE, THE DOOR SYSTEMS ARE USED IN A PRECISE MANNER.





## **PANEL DOOR**


THE PANEL DOOR IS DESIGNED AS SEMI-HERMETIC AS A MODULAR SYSTEM.

THE DOOR IS PROVIDED THANKS TO THE LEAKAGE AND ANTIBACTERIAL WICK IN THE DETAIL OF THE DOOR AND THE GUILLOTINE UNDER THE DOOR.





PANEL DOOR HIDDEN DOOR HYDRAULIC

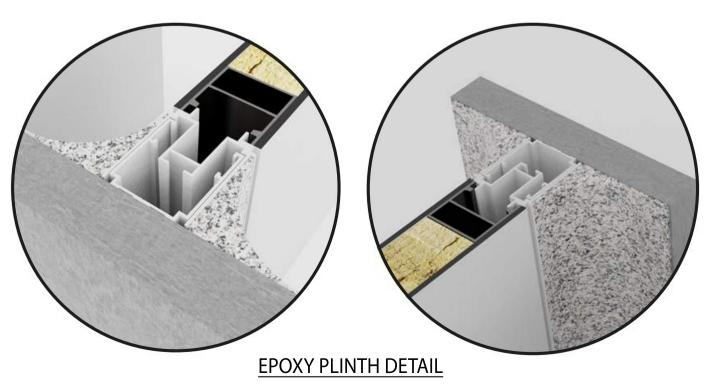












## PANEL - GROUND LIFT PROFILE - PLINTH PROFILE DETAILS



# SHEET PANEL - SAC CAP - 12 mm GLASS PROFILE - WICKED PROFILE - SHEET PANEL HPL PANEL - HPL CAP - 12 mm GLASS PROFILE - WICKED PROFILE - HPL PANEL

